# Demography of *Habrobracon hebetor* (Hymenoptera: Braconidae) on Two Pyralid Hosts (Lepidoptera: Pyralidae)

MASOOD AMIR-MAAFI<sup>1</sup> AND HSIN CHI<sup>2</sup>

Ann. Entomol. Soc. Am. 99(1): 84-90 (2006)

**ABSTRACT** Demography of *Habrobracon hebetor* (Say) (Hymenoptera: Braconidae) on two pyralid host species [*Galleria mellonella* (L.) and *Ephestia kuehniella* Zeller] (Lepidoptera: Pyralidae) was studied at 28°C in the laboratory. Data were analyzed based on an age-stage, two-sex life table, to take both sexes and variable development into consideration. The intrinsic rate of increase (r), finite rate of increase ( $\lambda$ ), net reproductive rate ( $R_0$ ), gross reproductive rate (*GRR*), and mean generation time (T) of H. *hebetor* on G. *mellonella* were 0.1520 d<sup>-1</sup>, 1.1640 d<sup>-1</sup>, 12.5 offspring, 50.1 offspring, and 16.8 d, respectively. These values were not significantly different from the values obtained for E. *kuehniella*, i.e., 0.1375 d<sup>-1</sup>, 1.1473 d<sup>-1</sup>, 11.9 offspring, 54.9 offspring, and 18.2 d. The life expectancy of an H. *hebetor* egg was 10.6 d on E. *kuehniella* and 10.4 d on G. *mellonella*. On both host species, the maximum reproductive value of female H. *hebetor* occurred on the 12th day.

چکیده: جدول زندگی زنبور (Bracinidae و Kog) (Hym.: Braconidae) و لارو شب پره آرد Ephestia دو میزبان (لارو پروانه موم خوار ... Pyralidae در دمای ۲۸ درجه سانتی گراد در شرایط دو میزبان (لارو پروانه موم خوار ... Pyralidae در دمای ۲۸ درجه سانتی گراد در شرایط آزمایشگاهی مطالعه شد. در هر دو میزبان، دادههای بدست آمده بر اساس جدول زندگی دو جسس از و ماده)، مراحل رشدی - سنی، با در نظر گرفتن تغییرات رشد افراد و جنسیت آنها، تجزیه و ماده)، مراحل رشدی - سنی، با در نظر گرفتن تغییرات رشد افراد و جنسیت آنها، تجزیه و تحلیل گردیدند. نرخ ذاتی افزایش جمعیت (۲)، نرخ متناهی افزایش جمعیت (۸)، نرخ خالص تولید ۲۰ میل گردیدند. نرخ ذاتی افزایش جمعیت (۲)، نرخ متناهی افزایش جمعیت (۸)، نرخ خالص تولید ۲۰ میل (۳)، نرخ ناخالص تولید مثل (۳)، نرخ متناهی افزایش جمعیت (۸)، نرخ خالص تولید ۲۰ میل (۳)، نرخ ناخالص تولید ۲۰ (۳)، نرخ متناهی افزایش جمعیت (۸)، نرخ خالص تولید ۲۰ میل (۳)، نرخ ناخالص تولید ۲۰ (۳)، نرخ متناهی افزایش جمعیت (۸)، نرخ خالص تولید ۲۰ میل (۳)، نرخ ناخالص تولید ۲۰ (۳)، نرخ متناهی افزایش جمعیت (۸)، نرخ خالص تولید ۲۰ میل (۳)، نرخ مناهی افزایش جمعیت (۸)، نرخ خالص تولید ۲۰ (۳)، نرخ ناخالص تولید مثل (۳)، روز <sup>1</sup>، ۲۰۱۹ روز<sup>1</sup>، ۲۰۱۹ روز<sup>1</sup>، ۲۰۱۹ روز<sup>1</sup>، ۲۰۱۹ روز<sup>1</sup>، ۲۰۱۹ روز <sup>1</sup>، ۲۰ (۲) روز<sup>1</sup>، ۲۰ (۲) روز <sup>1</sup>، ۲۰ (۲) روز تا روی شب پره آرد به ترتیب ۱۰(۲)، روز<sup>1</sup>، ۲۰ (۲) روز<sup>1</sup>، ۲۰ (۲) روز<sup>1</sup>، ۲۰ (۲) روز <sup>1</sup>، ۲</sup> (۲) روز<sup>1</sup>، ۲۰ (۲) روز سروی پرورز و یاره موم خوار و لارو شب پره آرد ماره ند. امید زندگی تخم های تازه گذاشته شده زنبور پروانه موم خوار و لارو شب پره آرد ماره روز و یاره بروانه موم خوار و لارو شب پره آرد ماره در زندگی تخم های تازه گذاشته شده زنبور پروزانه موم خوار و بوره ماده در در و روزانه موم خوار و بود. در هر دو پروانه موم خوار و لارو شب پره آرد ماره در زندگی تخم های تازه گذاشته شده زنبور پروند و وی لارو پروانه موم خوار و بروز بود. در هر دو پروانه موم خوار و لارو شب پره آرد ماره در روز در در و در در و در و در و مرده می در و پروانه موم خوار و لارو شب پره آرد ماه ده در روز دوازدهم دیده شد که رابطه نزدیکی با طول پروان، مداکش مقدار تولید منا زنبورهای ماه در در و در در در در در در د

**KEY WORDS** life table, reproduction, stored product pest, parasitoid

Habrobracon hebetor (Say) (=Bracon hebetor) (Hymenoptera: Braconidae) is a cosmopolitan ectopara-

0013-8746/06/0084-0090\$04.00/0 © 2006 Entomological Society of America

sitoid that has been studied as a control agent of various lepidopteran pests in China (Huang 1986), Bulgaria (Balevski 1984), the former Soviet Union (Adashkevich et al. 1981, Kovalenkov and Meshcheryakova 1983), the Middle East (Harakly 1968, Hussain and Jafar 1969, Gerling 1971), and the United States (Keever et al. 1986, Cline and Press 1990, Youm and Gilstrap 1993, Quicke 1997, Hopper 2003). In 1962,

<sup>&</sup>lt;sup>1</sup> Plant Pest and Disease Research Institute, Sunn Pest Research Department, P.O. Box 33715-719, Varamin, Iran.

<sup>&</sup>lt;sup>2</sup> Corresponding author: Laboratory of Theoretical Ecology, Department of Entomology, National Chung Hsing University, Taichung 402, Taiwan, Republic of China (e-mail: hsinchi@dragon. nchu.edu.tw).

*H. hebetor* was introduced to Taiwan for the control of the sugarcane pink borer (Cheng 1991). Two pyralid species, *Galleria mellonella* (L.) and *Ephestia kuehniella* Zeller (Lepidoptera: Pyralidae), are commonly used for mass rearing of *H. hebetor*; both are suitable for development and reproduction (Astanov 1980; Adashkevich and Saidova 1984, 1987; Kurbanov and Kuliev 1984; Rasnitsyna and Gordeichuk 1985). In Iran, *H. hebetor* has been evaluated for controlling *Heliothis/Helicoverpa* spp. (Lepidoptera: Noctuidae), and a mass rearing program has been initiated (Attaran 1996).

Demographic information for H. hebetor is currently unavailable. However, such information can be useful for projecting population growth, timing pesticide applications, and designing insect mass rearing programs. In traditional life tables (Lewis 1942; Leslie 1945, 1948; Birch 1948), only female individuals are taken into consideration, and the means of the durations of developmental stages are used to construct age-specific survival rates and age-specific fecundity for the "female" population (Birch 1948, Pianka 1994). Youm and Gilstrap (1993) studied the life table of B. *hebetor* based on the traditional female age-specific life table. Variation in developmental rates among individuals is commonly observed in most organisms, and ignoring such variation may result in errors in life table analysis (Chi 1988, Chi and Yang 2003). Ignoring the sex of individuals can also result in errors (Chi 1988). Chi and Liu (1985) and Chi (1988) developed an age-stage, two-sex life table model incorporating variable developmental rates and both sexes. In this study, we investigated life tables of H. hebetor reared on two host species, G. mellonella and E. kuehniella. We also calculated a number of demographic parameters by using the age-stage, two-sex life table model.

### Materials and Methods

*G. mellonella* and *E. kuehniella* were reared in an incubator at  $28 \pm 0.5^{\circ}$ C with a photoperiod of 16:8 (L:D) h and  $65 \pm 5\%$  RH. Cultures were maintained in clear plastic boxes (25 by 20 by 7 cm) containing 1 kg of diet for 250–300 pyralid eggs. The diet for *E. kuehniella* contained 970 g of wheat flour and 30 g of brewer's yeast (Attaran 1996). The diet for *G. mellonella* contained 443 g of wheat flour, 229 g of honey, 182 g of glycerol, 45 g of wax, and 110 g of brewer's yeast (Mohaghegh and Amir-Maafi 2001).

A colony of *H. hebetor* was established using several hundred pupae from parasitized *Heliothis* spp. collected in tomato fields near Salmas city, Azarbayjan-Gharbi Province, Iran. This colony was then divided into two groups, one reared on *G. mellonella* and the other group on *E. kuehniella*. Fifth instars of *G. mellonella* and *E. kuehniella* were used for both colony maintenance and experiments. For the life table study, 150 *G. mellonella* larvae and 200 *E. kuehniella* larvae parasitized within a 1-h period were collected. One *H. hebetor* egg was left on each larva, and the remaining eggs were removed. Parasitized larvae were transferred individually to plastic petri dishes (1.5 cm in




Fig. 1. Plastic vial for rearing adult parasitoids (modified from Attaran 1996).

height, 10 cm in diameter). Petri dishes with parasitized larvae were kept in incubators under the same conditions as described above. The developmental stage of each individual was recorded daily. As adult wasps emerged, males and females were paired in plastic vials (5.7 cm in diameter, 6.5 cm in height) (Fig. 1, modified from Attaran 1996) and provided with honey and water. Two fifth instars of the designated host were supplied daily for oviposition. The daily survival of each individual and fecundity of each female were recorded. Adults were kept in incubators under the same conditions as described above.

Resulting data were analyzed based on the agestage, two-sex life table model developed by Chi and Liu (1985) and Chi (1988). Means and standard errors of population parameters were estimated using the jackknife method (Sokal and Rohlf 1995). A computer program, TWOSEX-MSChart (Chi 2005), was developed for data analysis and jackknife estimation in Visual BASIC for the Windows operating system. This program is available at http://140.120.197.173/Ecology/prod02.htm (Chung Hsing University) and http:// nhsbig.inhs.uiuc.edu.tw/wes/chi.html (Illinois Natural History Survey). TWOSEX-MSChart groups the raw data and calculates a number of life table parameters: age-stage specific survival rates  $(s_{xj})$  (where x is the age and j is the stage), age-stage specific fecundity  $(f_{xi})$ , age-specific survival rates  $(l_x)$ , age-specific fecundity  $(m_r)$ , the intrinsic rate of increase (r), the finite rate of increase  $(\lambda)$ , the gross reproductive rate (GRR), the net reproductive rate  $(R_0)$ , and the mean generation time (T). The intrinsic rate of increase is calculated iteratively from the Euler-Lotka equation

$$\sum_{x=0}^{\infty} e^{-r(x+1)} l_x m_x = 1$$

with age indexed from 0 (Goodman 1982). The Student's *t*-test was used to determine differences in population parameters, developmental times, and fecundities between *H. hebetor* reared on *G. mellonella* and *E. kuehniella* (Zar 1999). Table 1. Basic statistics (mean ± SE) of life history data of H. hebetor at 28°C on G. mellonella and E. kuehniella

Host species df Р Statistics t Stage or sex G. mellonella E. kuehniell

	_	mean $\pm$ SE $(n)$	mean $\pm$ SE $(n)$			
Developmental time (d)	Egg	$1.25 \pm 0.04 (150)$	$1.27 \pm 0.03 \ (200)$	0.3496	348	0.7268 (>0.05)
	Larva	$3.04 \pm 0.08 (55)$	$2.69 \pm 0.06$ (81)	3.4772	134	0.0007 (< 0.05)
	Pupa	$6.77 \pm 0.14 (44)$	$7.03 \pm 0.08$ (67)	1.6818	109	$0.0954 \ (>0.05)$
Total preadult duration (d)	Female	$10.96 \pm 0.16$ (24)	$10.83 \pm 0.16$ (36)	0.5329	58	0.5962 (>0.05)
	Male	$10.80 \pm 0.20$ (20)	$10.81 \pm 0.21 \ (31)$	0.0210	49	0.9833 (> 0.05)
Adult longevity (d)	Female	$17.42 \pm 1.37 \ (24)$	$17.25 \pm 1.20$ (36)	0.0902	58	$0.9284 \ (>0.05)$
	Male	$19.40 \pm 1.88$ (20)	$13.71 \pm 1.45 (31)$	2.4157	49	0.0194 (< 0.05)
APOP (d)	Female	$2.04 \pm 0.44$ (24)	$1.39 \pm 0.15 (36)$	1.6327	58	0.1080 (> 0.05)
TPOP (d)	Female	$13.00 \pm 0.52 \ (24)$	$12.22 \pm 0.18 (36)$	1.6212	58	0.1104 (> 0.05)
Fecundity (eggs)	Female	$78.3 \pm 9.3 \ (24)$	$66.3 \pm 7.4 (36)$	1.0224	58	0.3108 (>0.05)

## **Results and Discussion**

**Juvenile Parameters.** The duration of the egg and pupal stages of H. hebetor reared on G. mellonella did not differ significantly from those on E. kuehniella when using the *t*-test at the 5% significance level (Table 1). However, there were significant differences in larval duration. The total preadult duration ranged from 10.80 to 10.96 d, and there was no significant difference in total preadult duration between H. hebetor reared on E. kuehniella and G. mellonella. Jackson and Butler (1984) reported that the developmental time of *B. hebetor* reared on the pink bollworm, Pectinophora gossypiella (Saunders), was 10.8 d at 25°C. Attaran (1996) reported a developmental time of 10 d for both female and male parasitoids at 30°C reared on G. mellonella and E. kuehniella. The stage durations of parasitoids in our study are within the range of these reports.

When reared on G. mellonella, 24 of 150 eggs emerged as females and 20 emerged as males. Among these 150 eggs, 63.3% died in the larval stage and 7.3% in the pupal stage. On E. kuehniella, out of 200 eggs, 36 emerged as females and 31 emerged as males. Among these 200 eggs, 59.5 and 7% died in the larval and pupal stage, respectively. In our study, only one egg was left on a host and all eggs hatched successfully; however, because of high mortality in the larval stage, adult emergence rates were 0.29 on G. mellonella and 0.34 on E. kuehniella. The preadult survival rates are lower than those reported by Cerutti et al. (1992) and Yu et al. (2003). Variation in preadult mortality among different studies might be because of different host species and/or different rearing conditions.

Adult Parameters. Mean lifetime fecundities of H. hebetor were 78.3 eggs/female on G. mellonella and 66.3 eggs/female on E. kuehniella (Table 1). These values are much lower than the 253 eggs/female on Anagasta kuehniella (Zeller) (Clark and Smith 1967), 326.4 eggs on P. gossypiella (Saunders) (Jackson and Butler 1984), and 116.5 eggs on G. mellonella (Adashkevich and Atmirzaev 1986). Taylor (1988a) studied the functional and ovipositional responses of *B. hebetor* at three parasitoid densities (one, two, and four per arena) and different host-parasitoid ratios; they showed that the number of eggs laid per wasp was independent of the densities both of parasitoids and available hosts. Because only B. hebetor females of 48-72 h old were used in their study, the effect of female age on fecundity was not studied and no lifetime fecundity was available. In this study, we studied the parasitism rate based on the life table of the parasitoid and noticed that the age-specific fecundity of females varied with the age (discussed in the following paragraph). The low lifetime fecundity observed in this study was possibly a consequence of supplying only two fifth instars per parasitoid for oviposition

The age of first reproduction by females has an important effect on population growth, and many researchers have defined the adult preoviposition period (APOP) as the time between adult emergence and first oviposition. Ignoring the length and variation of

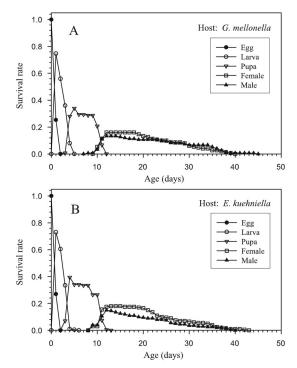


Fig. 2. Survival rate curves  $(s_{xj})$  of *H. hebetor* reared on G. mellonella (A) and E. kuehniella (B).

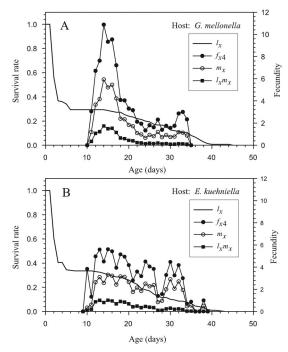


Fig. 3. Age-specific survival rate  $(l_x)$ , female age-stage-specific fecundity  $(f_{x4})$ , age-specific fecundity  $(m_x)$ , and age-specific maternity  $(l_xm_x)$  of *H. hebetor* reared on *G. mellonella* (A) and *E. kuehniella* (B).

preadult stages, APOP for *H. hebetor* reared on *E. kuehniella* was  $1.39 \pm 0.15$  d (mean  $\pm$  SE) and  $2.04 \pm 0.44$  d on *G. mellonella* (Table 1).

Population Parameters. Age-stage-specific survival rates  $(s_{xi})$  of *H. hebetor* were similar for the two host species (Fig. 2). The survival rate  $s_{xj}$  represents the probability that an egg will survive to age x while in stage j. This parameter gives a detailed description not only of survival but also of stage transitions. Because s<sub>xi</sub> takes into account variation in developmental rates among individuals, we are able to depict stage overlap during the development of a cohort. Age-specific survival  $(l_x)$ , female age-specific fecundity  $(f_{x4})$ , agespecific fecundity of the total population  $(m_x)$  and age-specific maternity  $(l_r m_r)$  of *H. hebetor* are illustrated in Fig. 3. A peak of age-specific fecundity for H. hebetor reared on G. mellonella was obvious at 14 d after birth. There was no obvious reproductive peak for H. hebetor reared on E. kuehniella.

The means and standard errors of r,  $\lambda$ ,  $R_0$ , GRR, and T estimated by using the jackknife method are shown in Table 2. The intrinsic rate of increase for H. hebetor was  $0.1520 \text{ d}^{-1}$  on *G. mellonella* and  $0.1375 \text{ d}^{-1}$  on *E.* kuehniella. GRR, R<sub>0</sub>, and T for H. hebetor on G. mellonella were 50.1 offspring, 12.5 offspring, and 16.8 d, respectively. On E. kuehniella, GRR, R<sub>0</sub>, and T were 54.9 offspring, 11.9 offspring, and 18.2 d, respectively. No differences were found in any of the population parameters for *H. hebetor* reared on the two host species using a t-test at the 5% significance level (Table 2). Youm and Gilstrap (1993) reported that  $r_c$  and the net reproductive rate for *B. hebetor* reared on the millet head caterpillar, Heliocheilus albipunctella de Joannis (Lepidoptera: Noctuidae), were 0.26 and 86.5, respectively. Youm and Gilstrap (1993) constructed the survival curve  $(l_x)$  and fecundity curve  $(m_x)$  based on adult age, and used  $R_0$  and the mean generation time  $T_c$  (=  $\sum x l_x m_x / \sum l_x m_x$ ) to estimate  $r_c$  (= (log  $(R_0)/T_c)$ . In our study, we used the Euler-Lotka equation to calculate the intrinsic rate of increase. The differences between our results and that of Youm and Gilstrap (1993) may be because of the different host, different analytical method, and/or different life table theory.

Benson (1973) showed that the size of the surviving progeny of *B. hebetor* decreased as parasitoid density per host increased. Taylor (1988b) showed that the mean size of emerging adult *B. hebetor* was strongly density dependent. To minimize the density-dependent effect, only one parasitoid egg was reared on each host in this study. This manipulation, however, may also have excluded the differential effect of density on survival, development, and fecundity on the two host species, and consequently diminished the difference in population parameters between these two host species. Further study is needed to clarify the effect of host density on the survival, development, fecundity, and population parameters of *H. hebetor* on different host species. Because no differences were found in any of the population parameters of the two host species, using the cheaper host (E. kuehniella) rather than the more expensive host (G. mellonella) for massrearing programs would be justified economically.

Life Expectancy. The life expectancy  $(e_{xj})$  of each age-stage group of *H. hebetor* is plotted in Fig. 4. Life expectancy represents the time that an individual of age x and stage j is expected to live. The life expectancy of an egg was 10.4 d on *G. mellonella*, which is comparable with the value of 10.6 d on *E. kuehniella*.

Table 2. Means and standard errors intrinsic rate of increase (r), finite rate of increase  $(\lambda)$ , gross reproductive rate (GRR), net reproductive rate  $(R_0)$ , and mean generation time (T) of *H. hebetor* reared on *G. mellonella* and *E. kuehniella* estimated by using the jackknife method

Parameter	G. mellonella	E. kuehniella	t	df	Р
$r (d^{-1})$	$0.1520 \pm 0.0140$	$0.1375 \pm 0.0104$	0.8529	348	0.3943 (>0.05)
$\lambda (d^{-1})$	$1.1640 \pm 0.0162$	$1.1473 \pm 0.0119$	0.8510	348	0.3953 (>0.05)
GRR (offspring)	$50.1 \pm 10.7$	$54.9 \pm 10.1$	0.3256	348	0.7449 (>0.05)
$R_0$ (offspring)	$12.5 \pm 2.8$	$11.9 \pm 2.2$	0.1714	348	0.8640 (>0.05)
$T(\mathbf{d})$	$16.8 \pm 0.7$	$18.2\pm0.6$	1.6032	348	0.1098 (>0.05)

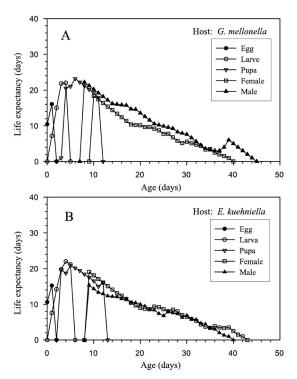
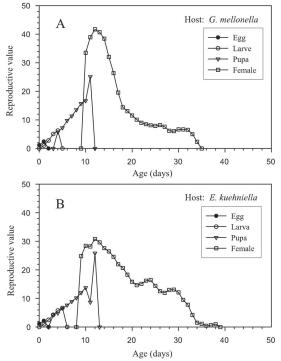


Fig. 4. Age-stage-specific life expectancy  $(e_{xj})$  of *H*. *hebetor* reared on *G*. *mellonella* (A) and *E*. *kuehniella* (B).

However, when a female individual reached the adult stage, life expectancy increased to  $\approx 18$  d when reared on *G. mellonella* and 19 d when reared on *E. kuehniella*.

**Reproductive Value.** The reproductive value  $(v_{xj})$  is the expectation of future offspring of individuals of age *x* and stage *j* (Fig. 5) (Fisher 1930, Pianka 1994). If the preoviposition period is counted as time from birth to first reproduction in females (TPOP), the mean TPOP for all *H. hebetor* females reared on *G. mellonella* was 13.00 ± 0.52 d (Table 1). This value is close to the age of peak reproductive value, 12 d (Fig. 5). Similarly, the peak reproductive value for *H. hebetor* reared on *E. kuehniella* was at age 12 d, which is also close to the TPOP for this host, i.e., 12.22 ± 0.18 d (Table 1). Gabre et al. (2005) found that the mean TPOP for *Chrysomya megacephala* (F.) (Diptera: Calliphoridae) was similarly close to the age of peak reproductive value.

Age-Stage, Two-Sex Life Table Justification. Ignoring differences in the preadult developmental time results in errors in the fecundity curve, and eventually will cause errors in the population parameter estimates. Errors in population parameter estimates also may result from focusing on the female sex alone, as in standard life table analysis. Most life table analyses cope with uncertainty in determining the sex of preadult by assuming a 1:1 sex ratio. Unfortunately sex ratio biases (Craig and Mopper 1993, Ode et al. 1996), sex-specific developmental rates (Gu et al. 1992, Harvey and Strand 2003, Bharthi et al. 2004), and sexdependent mortality risk (Isenhour and Yeargan 1981, Berenbaum and Zangerl 1991) violate this assumption.



**Fig. 5.** Age-stage-specific reproductive value  $(v_{xj})$  of *H*. *hebetor* reared on *G. mellonella* (A) and *E. kuehniella* (B).

In our study, we used an age-stage, two-sex life table to take both sexes into account as well as the variable developmental rate occurring among individuals. Chi (1988), Chi and Yang (2003), and Yu et al. (2005) further discuss the problem of applying standard female age-specific life tables to two-sex populations with stage structure.

In general, a life table provides a comprehensive description of the survival, development, and reproduction of a cohort of individuals. There are, however, still problems that cannot be resolved by life tables alone. For example, Ode et al. (1997) documented constrained oviposition and female-biased sex allocation in *B. hebetor*. To include such phenomena, both life table theory and data analysis may need to be modified. In addition, life table parameters often vary with different environmental variables. The effects of temperature seasonality (Johnson et al. 2000), pesticide resistance (Baker et al. 1995), and other factors on the life table of *H. hebetor* and the parasitoid's relationship to other host species (Benson 1974) are worthy of further study. These data might be useful in improving the efficacy of *H. hebetor* as a biological control agent in pest management regimes.

### Acknowledgments

We thank A. Hassani, M. Safari, and M. Biabi for technical assistance. We thank Cecil L. Smith for generous help with the editing. We thank the editor and two anonymous reviewers for valuable comments that greatly improved the manuscript. This work was supported by Plant Pest and Disease Research Institute, Sunn Pest Research Department, Iran.

### **References Cited**

- Adashkevich, B. P., and Kh. Kh. Atamirzaev. 1986. Which host is the better? Zashchita Rastenii 5: 27.
- Adashkevich, B. P., and Z. Kh. Saidova. 1984. Rearing of Habrobracon. Zashchita Rastenii 5: 20–21.
- Adashkevich, B. P., and Z. Kh. Saidova. 1987. Features of the development of *Habrobracon hebetor* (Hymenoptera, Braconidae) during rearing in the laboratory. Zool. Zh. 66: 1509–1515.
- Adashkevich, B. P., Z. K. Adylov, and F. K. Rasulev. 1981. The biomethod in action. Zashchita Rastenii 9: 9–10.
- Astanov, T. 1980. A kolkhoz laboratory rears insect enemies. Zashchita Rastenii 11: 13.
- Attaran, M. R. 1996. Effect of laboratory hosts on biological attributes of parasitoid wasp *Bracon hebetor* Say. M.S. thesis, Tarbiat Modarres University, Iran.
- Baker, J. E., D. K. Weaver, J. E. Throne, and J. L. Zettler. 1995. Resistance to protectant insecticides in two field strains of the stored-product insect parasitoid *Bracon hebetor* (Hymenoptera: Braconidae). J. Econ. Entomol. 88: 512–519.
- Balevski, N. 1984. Use of the parasite Habrobracon hebetor Say for biological control. Rastitelna Zashchita 32: 28–29.
- Benson, J. F. 1973. Intraspecific competition in the population dynamics of *Bracon hebetor* Say (Hymenoptera: Braconidae). J. Anim. Ecol. 42: 105–124.
- Benson, J. F. 1974. Population dynamics of *Bracon hebetor* Say (Hymenoptera: Braconidae) and *Ephestia cautella* (Walker) (Lepidoptera: Phycitidae) in a laboratory ecosystem. J. Anim. Ecol. 43: 71–86.
- Berenbaum, M. R., and A. R. Zangerl. 1991. Acquisition of a native hostplant by an introduced oligophagous herbivore. Oikos 62: 153–159.
- Bharathi, N. S., N. G. Prasad, M. Shakarad, and A. Joshi. 2004. Correlates of sexual dimorphism for dry weight and development time in five species of *Drosophila*. J. Zool. 264: 87–95.
- Birch, L. C. 1948. The intrinsic rate of natural increase in an insect population. J. Anim. Ecol. 17: 15–26.
- Cerutti, F., F. Bigler, G. Eden, and S. Bossharts. 1992. Optimal larval density and quality control aspects in mass rearing of the Mediterranean flour moth, *Ephestia kuehniella* Zell. (Lep., Phycitidae). J. Appl. Entomol. 114: 353–361.
- Cheng, W. Y. 1991. Importation of natural enemies for the control of sugarcane insect pests in Taiwan in 1955 to 1989. Taiwan Sugar 38: 11–17.
- Chi, H. 1988. Life table analysis incorporating both sexes and variable development rates among individuals. Environ. Entomol. 17: 26–34.
- Chi, H. 2005. TWOSEX-MSChart: computer program for age-stage, two-sex life table analysis. National Chung Hsing University, Taichung, Taiwan (http://140.120.197.173/ Ecology/prod02.htm).
- Chi, H., and H. Liu. 1985. Two new methods for the study of insect population ecology. Bull. Inst. Zool. Acad. Sinca 24: 225–240.
- Chi, H., and T. C. Yang. 2003. Two-sex life table and predation rate of *Propylaea japonica* Thunberg (Coleoptera: Coccinellidae) fed on *Myzus persicae* (Sulzer) (Homoptera: Aphididae). Environ. Entomol. 32: 327–333.

- Clark, A. M., and R. E. Smith. 1967. Egg production and adult life span in two species of *Bracon* (Hymenoptera: Braconidae). Ann. Entomol. Soc. Am. 60: 903–905.
- Cline, L. D., and J. W. Press. 1990. Reduction in almond moth (Lepidoptera: Pyralidae) infestation using commercial packaging of foods in combination with the parasitic wasps, *Bracon hebetor* (Hymenoptera: Braconidae). J. Econ. Entomol. 83: 1110–1113.
- Craig, T. P., and S. Mopper. 1993. Sex ratio variation in sawflies, pp. 61–92. *In* M. R. Wagner and K. F. Raffa [eds.], Sawfly life history adaptations to woody plants. Academic Press, San Diego, CA.
- Fisher, R. A. 1930. The genetical theory of natural selection. Clarendon Press, Oxford, United Kingdom.
- Gabre, R. M., F. K. Adham, and H. Chi. 2005. Life table of *Chrysomya megacephala* (Fabricius) (Diptera: Calliphoridae). Acta Oecol. 27: 179–183.
- Gerling, D. 1971. Occurrence, abundance, and efficiency of some local parasitoids attacking *Spodoptera littoralis* (Lepidoptera: Noctuidae) in selected cotton fields in Israel. Ann. Entomol. Soc. Am. 64: 492–499.
- Goodman, D. 1982. Optimal life histories, optimal notation, and the value of reproductive value. Am. Nat. 119: 803– 823.
- Gu, S. H., R. S. Tsai, Y. S. Chow, and F. J. Lin. 1992. Sexual dimorphism in developmental rate and ecdysteroid titre in *Orgyia postica*. J. Insect Physiol. 38: 1043–1049.
- Harakly, F. A. 1968. Biological studies on the cabbage webworm, *Hellula undalis* Fabr. (Lepidoptera: Crambidae: Pyraustinae). Bull. Soc. Entomol. Egypt 52: 191–211.
- Harvey, J. A., and M. R. Strand. 2003. Sexual size and development time dimorphism in a parasitoid wasp: an exception to the rule? Eur. J. Entomol. 100: 485–492.
- Hopper, K. R. 2003. United States Department of Agriculture–Agricultural research service research on biological control of arthropods. Pest Manag. Sci. 59: 643–653.
- Huang, X. F. 1986. Use of *Habrobracon hebetor* Say in granary pest control. Chin. J. Biol. Control 2: 78–80.
- Hussain, A. A., and K. M. Jafar. 1969. Biology of *Habrobracon hebetor* Say, with other mortality factors of its host, in Iraq (Hymenoptera: Braconidae). Bull. Soc. Entomol. Egypt 53: 227–233.
- Isenhour, D. J., and K. V. Yeargan. 1981. Predation by Orius insidiosus on the soybean thrips, Sericothrips variabilis: effect of prey stage and density. Environ. Entomol. 10: 496–500.
- Jackson, C. G., and G. D. Butler, Jr. 1984. Development time of three species of *Bracon* (Hymenoptera: Braconidae) on the pink bollworm (Lepidoptera: Gelechiidae) in relation to temperature. Ann. Entomol. Soc. Am. 77: 539– 542.
- Johnson, J. A., K. A. Valero, M. M. Hannel, and R. F. Gill. 2000. Seasonal occurrence of postharvest dried fruit insects and their parasitoids in a culled fig warehouse. J. Econ. Entomol. 93: 1380–1390.
- Keever, D. W., M. A. Mullen, J. W. Press, and R. T. Arbogast. 1986. Augmentation of natural enemies for suppressing two major insect pests in stored farmers stock peanuts. Environ. Entomol. 15: 767–770.
- Kovalenkov, V. G., and T. V. Meshcheryakova. 1983. Reserve plantations for *Trichogramma* and *Habrobracon*. Zashchita Rastenii 12: 16–17.
- Kurbanov, G. G., and G. A. Kuliev. 1984. The flour moth (*Ephestia kuehniella* Zell.), the main host for mass rearing of *Habrobracon hebetor* Say. Izvestiya Akademii Nauk Azerbaidzhanskoi SSR, Biologicheskikh Nauk. 4: 49–53.
- Leslie, P. H. 1945. On the use of matrices in certain population mathematics. Biometrika 33: 183–212.

- Leslie, P. H. 1948. Some further notes on the use of matrices in population dynamics. Biometrika 35: 213–245.
- Lewis, E. G. 1942. On the generation and growth of a population. Sankhya 6: 93–96.
- Mohaghegh, J., and M. Amir-Maafi. 2001. Laboratory rearing of the predatory bug Andrallus spinidens (F.) (Het.: Pentatomidae) on different prey. Proceeding of second national conference on optimal utilization of chemical fertilizers and pesticides in agriculture, 2001, Karaj, Iran.
- Ode, P. J., M. F. Antolin, and M. R. Strand. 1996. Sex allocation and sexual asymmetries in intra-brood competition in the parasitic wasp *Bracon hebetor*. J. Anim. Ecol. 65: 690–700.
- Ode, P. J., M. F. Antolin, and M. R. Strand. 1997. Constrained oviposition and female-biased sex allocation in a parasitic wasp. Oecologia (Berl.) 109: 547–555.
- Pianka, E. R. 1994. Evolutionary ecology, 5th ed. Harper Collins, New York.
- Quicke, D.L.J. 1997. Parasitic wasps. Chapman & Hall, New York.
- Rasnitsyna, N. M., and A. I. Gordeichuk. 1985. Prospects for using the flour moth. Zashchita Rastenii 5: 36–37.
- Sokal, R. R., and F. J. Rohlf. 1995. Biometry, 3rd ed. W. H. Freeman, San Francisco, CA.

- Taylor, A. D. 1988a. Host effects on functional and ovipositional responses of *Bracon hebetor*. J. Anim. Ecol. 57: 173–184.
- Taylor, A. D. 1988b. Host effects on larval competition in the gregarious parasitoid *Bracon hebetor*. J. Anim. Ecol. 57: 163–172.
- Youm, O., and F. E. Gilstrap. 1993. Life-fertility tables of Bracon hebetor Say (Hymenoptera: Braconidae) reared on Heliocheilus albipunctella de Joannis (Lepidoptera: Noctuidae). Insect Sci. Appl. 14: 455–459.
- Yu, J. Z., H. Chi., and B. H. Chen. 2005. Life table and predation of *Lemnia biplagiata* (Coleoptera: Coccinellidae) fed on *Aphis gossypii* (Homoptera: Aphididae) with a proof on relationship among gross reproduction rate, net reproduction rate, and preadult survivorship. Ann. Entomol. Soc. Am. 98: 475–482.
- Yu, S. H., M. I. Ryoo, J. H. Na, and W. I. Choi. 2003. Effect of host density on egg dispersion and the sex ratio of progeny of *Bracon hebetor* (Hymenoptera: Braconidae). J. Stored Prod. Res. 39: 385–393.
- Zar, J. H. 1999. Biostatistical analysis, 4th ed. Prentice Hall, Upper Saddle River, NJ.

Received 6 February 2005; accepted 29 August 2005.